









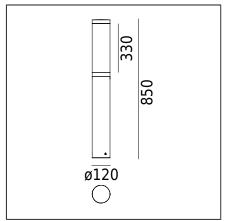


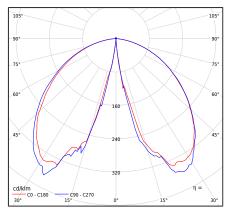


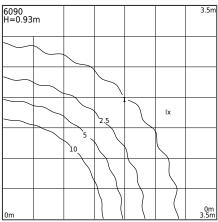


Egersund Park 6090XX0009 25.04.2023 v.09.14 www.norlys.com









Type of luminaire	
Type of lumianire	Bollard.
Characteristics of the luminaire	Luminaire with a contemporary design. For garden illumination and other private and public areas

	private and public areas	
General information		
Materials	Powder painted aluminum cast. Lens - transparent plastic PMMA. Silicone gasket.	
Mounting method	Luminaire mounting: 3 holes ø9mm on a diameter of ø65mm every 120° According to the attached assembly instructions Other accessories must be purchased separately	
Terminal	Connection terminals: max 2x4mm² Possibility of connecting the luminaire in loops of max. 2x4mm² Round insulated cable with a diameter of: ø812mm or ø1014mm Other connection systems as accessories must be purchased separately	
Type of light source	LED module, power supply Replaceable (LED only) light source by a professional. Replaceable control gear by a professional.	
Light control	Phase-dimming (TRIAC) TRAILING EDGE (TE) - LEADING EDGE (LE)	
Net / gross weight of luminaire	4,58kg / 5,63kg	
Box dimensions [cm]	92x16x16	
Luminaire dimensions [cm]	92x12x12	

Technical data		
LED module	Cree DK210704 V2 JB2835 3V 3K (Datasheet)	
Driver	TCI MICRO MD 10W 350mA 127040 Triac (Datasheet)	
Light source wattage	7,4W	
Luminaire wattage	9,1W	
Lamp luminous flux	1370lm	
Luminaire luminous flux	907lm	
Light source efficiency	185,1lm/W	
Efficiency of the luminaire	99,7lm/W	
Color temperature	3000K	
Colour consistency (McAdam ellipse)	SDCM3	
Colour rendering index CRI	80	
Rated life time L70/B50 at 25°C	>102 000h	
Power Factor luminaire	PF 0,9	
THD factor	10%	
Ta Rated temperature	+25°C	

This product contains light source of energy efficiency class (\mathcal{E}) / (\mathcal{E}) EPREL

Optionally, the luminaire is also available:

- operation mode/dimming: DALI/TD ; DALI outdoor full programme In the safety class for KL I
- For LED color 2700K [1/1]

Inrush current

- For a different luminous flux value
- Version with surge protection device (SPD)
 For a different color of the luminaire (according to the RAL color palette)
- For a different luminaire height
- Terms of sale and other information, after contact with the Norlys Sales Department 2A / 50µs

Electric set.

acir carrent	211, 0000
Accessories sold separately	
205ZX0010	Concreting anchor
206GA0010 €	Ground anchor
206GA0S10	Anchoring support
6138ZX0009	Kit - electric box with fuse. Connection terminals: max. 3 cables 5x616mm². Round insulated cable. Fuse type D01/E14 max.16A/400V, which must be purchased separately.
Spare parts	







ZS6090zx0009





















Egersund Park 6090XX0009 25.04.2023 v.09.14 www.norlys.com

Files to download		
Photometric LDT files	Photometric IES files	
Manual	BIM Revit	
BIM ArchiCAD		

Indexes		
Index	Color	RAL
6090AL	ALUMINIUM	9006
6090GR	GRAPHITE	7016





