

## EGERSUND PARK 6082 (CE [M] 200240V (B) 10 08 (B) DALI2











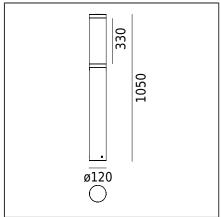


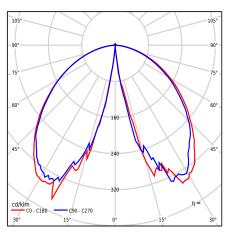


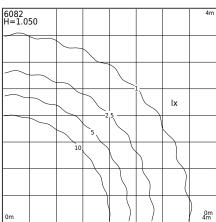


Egersund Park 6082XX0009 25.04.2023 v.09.10 www.norlys.com









Type of luminaire	
Type of lumianire	Bollard.
Characteristics of the luminaire	Luminaire with a contemporary design For lighting gardens and other private and public areas

	For lighting gardens and other private and public areas	
General information		
Materials	Powder painted aluminum cast. Lens - transparent plastic PMMA. Silicone gasket.	
Mounting method	Luminaire mounting: 3 holes ø9mm on a diameter of ø65mm every 120° According to the attached assembly instructions Other accessories must be purchased separately	
Terminal	Connection terminals: max 5x4mm² Possibility of connecting the luminaire in loops of max. 5x2.5mm² Round insulated cable with a diameter of: ø812mm or ø1014mm Other connection systems as accessories must be purchased separately	
Type of light source	LED module, DALI outdoor electronic power supply Replaceable (LED only) light source by a professional. Replaceable control gear by a professional.	
Light control	System light control: DALI outdoor full programm. The power supply is programmed for the maximum permitted current. Programming of other parameters after contact with the Norlys Sales Department.	
Net / gross weight of luminaire	5,64kg / 6,58kg	
Box dimensions [cm]	110x15x15	
Luminaire dimensions [cm]	105x12x12	

Cree DK210704 V2 JB2835 3V 3K (ℰ Datasheet)		
Philips Xi FP 22W 0,3-1,0A SNLDAE 230V S175 sXt (& Datasheet)		
100000h		
DALI2 (XI FP NLD) (User manual)		
20,5W		
23,9W		
3363lm		
2258lm		
164lm/W		
94,5lm/W		
3000K		
SDCM3		
≤0.2		
≤0.1		
80		
>102 000h		
PF 0,99		
7%		
6 / 10kV		
+25°C		
-30+40°C		

This product contains light source of energy efficiency class  $\widehat{\mathcal{E}}$  /  $\widehat{\mathcal{E}}$  EPREL

Optionally, the luminaire is also available:

- operation mode/dimming: DALI/TD
- or other operation mode/dimming: DALI outdoor full programme
- In the safety class for KL II For LED color 2700K [1/1]
- For a different luminous flux value
- Version with surge protection device (SPD)
- For a different color of the luminaire (according to the RAL color palette) For a different luminaire height

Terms of sale and other information, after contact with the Norlys Sales Departme

Inrush current 15A / 295µs





























Egersund Park 6082XX0009 25.04.2023 v.09.10 www.norlys.com

Accessories sold separately	
205ZX0010	Concreting anchor
206GA0010 ₽	Ground anchor
206GA0S10	Anchoring support
6138ZX0009	Kit - electric box with fuse. Connection terminals: max. 3 cables 5x616mm². Round insulated cable. Fuse type D01/E14 max.16A/400V, which must be purchased separately

Spare	parts
-------	-------

ZS6082zx0009 Electric set.

## Files to download

Photometric LDT files Photometric IES files BIM Revit Manual BIM ArchiCAD

Indexes			
Index	Color	RAL	
6082AL	ALUMINIUM	9006	
6082GB	GRAPHITE	7016	



