

## TRYSIL 1036











65



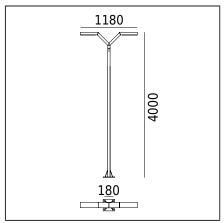


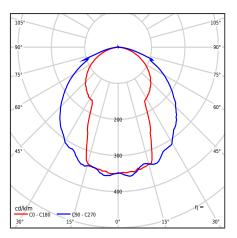


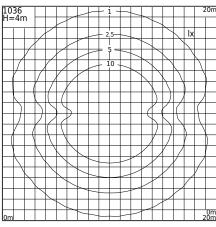












Type of luminaire		
Type of lumianire	Pole luminaire	
Photometric body	Single-sided light facing down.	
Characteristics of the luminaire	For lighting private areas and other architectural concepts	

General information		
Materials	Extruded aluminum profile, powder coated. Lens - transparent polycarbonate with structure, UV stabilized. Silicone gasket.	
Mounting method	According to the attached assembly instructions Other accessories must be purchased separately	
Terminal	Connection terminals: max 3x4mm² Possibility of connecting the luminaire in loops of max. 3x2.5mm² Round insulated cable with a maximum diameter of ø12.5 mm	
Type of light source	LED module, power supply Replaceable (LED only) light source by a professional. Replaceable control gear by a professional.	
Light control	Phase-dimming (TRIAC) TRAILING EDGE (TE) - LEADING EDGE (LE)	
Net / gross weight of luminaire	28,5kg / 30,9kg	
Box dimensions [cm]	44x38x232	
Luminaire dimensions [cm]	118x24x400	

Technical data		
4 LED modules.	Cree DK200305 V3 JB2835 3V 3K (♂ Datasheet)	
Driver	TCI Mini MD JOLLY 20W code 127556 Triac (& Datasheet)	
Driver durability	50000h	
Light source wattage	30,2W	
Luminaire wattage	34W	
Lamp luminous flux	5496lm	
Luminaire luminous flux	3347lm	
Light source efficiency	182lm/W	
Efficiency of the luminaire	98,4lm/W	
Color temperature	3000K	
Colour consistency (McAdam ellipse)	SDCM3	
Colour rendering index CRI	80	
Rated life time L70/B50 at 25°C	>102 000h	
Power Factor luminaire	PF 0,85	
THD factor	10%	
Ta Rated temperature	+25°C	
Max ambient temperature	-25+35°C	

This product contains light sources of energy efficiency class  ${}^{\textcircled{1}}$  /  $\mathscr{E}$  EPREL

Optionally, the luminaire is also available:

- Operating mode/dimming: 1...10V In the safety class for KL II For LED color 2700K

- For a different luminous flux value
- Version with surge protection device (SPD)
- For a different color of the luminaire (according to the RAL color palette) For a different luminaire height
- Terms of sale and other information, after contact with the Norlys Sales Department

Terms of sale and other information, after contact with the Norty's sales Bepartment		
Inrush current	10A / 50μs	
Accessories sold separately		
3091GA0009	Concreting anchor ( anchor L700mm)	
Spare parts		
ZS1036zx0009	Service set.	
Files to desiral and		

## Files to download

Photometric LDT files Photometric IES files Manual























10









Indexes		
Index	Color	RAL
1036AL	ALUMINIUM	9006
1036B	BLACK	9005
1036GR	GRAPHITE	7016
1036W	WHITE	9003



